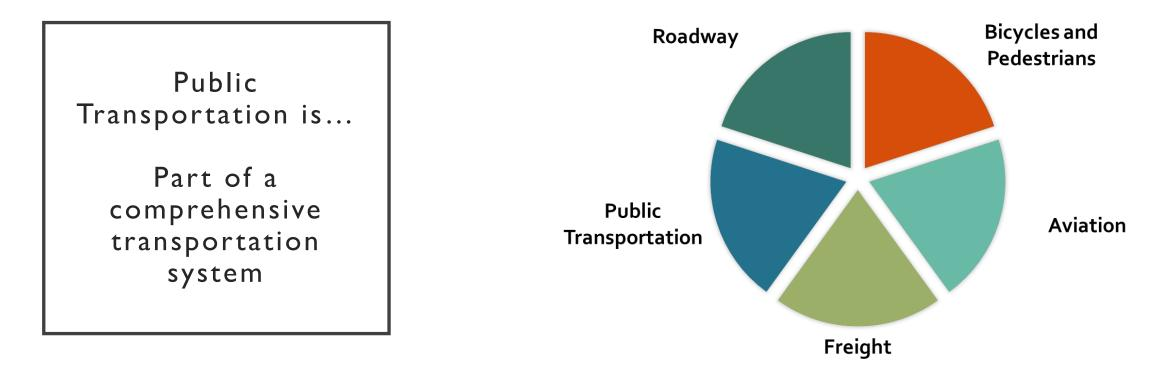
FISCAL YEAR 2023 PUBLIC TRANSPORTATION FUNDING: PROGRAMS OF PROJECTS

PUBLIC MEETING SEPTEMBER 11, 2023





INVESTING IN PUBLIC TRANSPORTATION:

Has a positive economic impact within communities

- Every \$1 invested in public transportation generates \$5 in economic returns
- Every \$1 billion invested in public transportation supports and creates approximately 50,000 jobs

Reduces roadway congestion and improves travel safety measures

- Communities that invest in public transit reduce the nation's carbon emissions by 63 million metric tons annually
- Travelling by public transportation is 10 times safer per mile than travelling by automobile

PUBLIC TRANSPORTATION SERVICES IN THE REGION

Fixed Route

Vehicle operates along a prescribed route according to a fixed schedule

Typically implemented in areas with high transit demand



Commuter Bus

A variation of fixed route, primarily connects outlying areas to a central city/area

Typically operates in one direction during peak periods



Demand Response

Shared-ride service that uses smaller vehicles to provide flexible curb-tocurb service

Typically used for first/last mile applications or in areas with lower transit demand

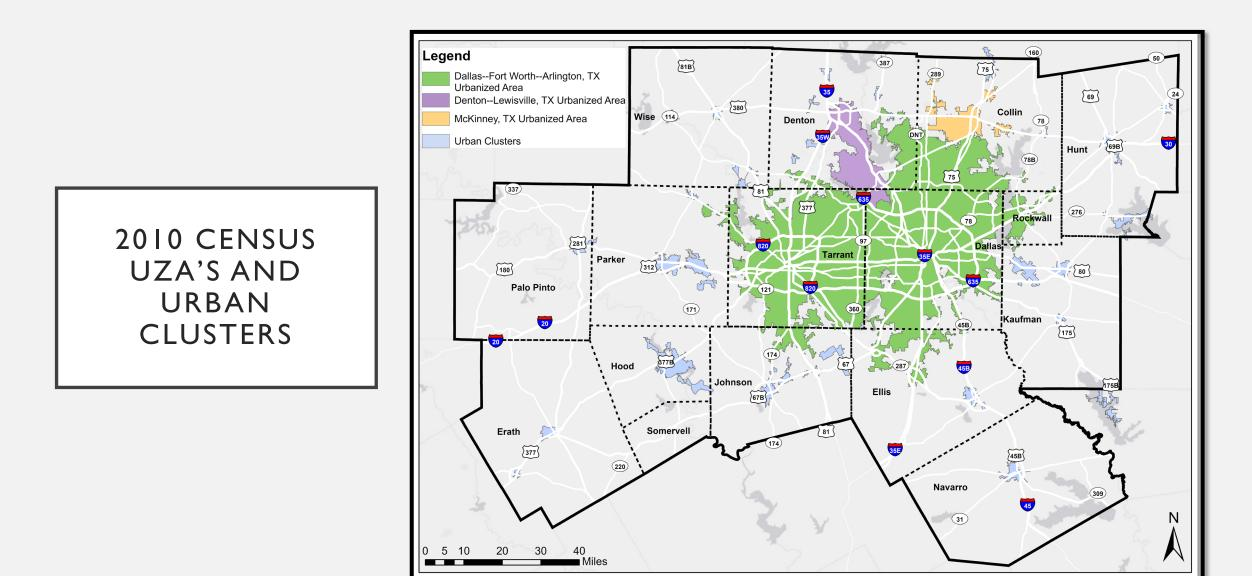


Rail or High Intensity Bus

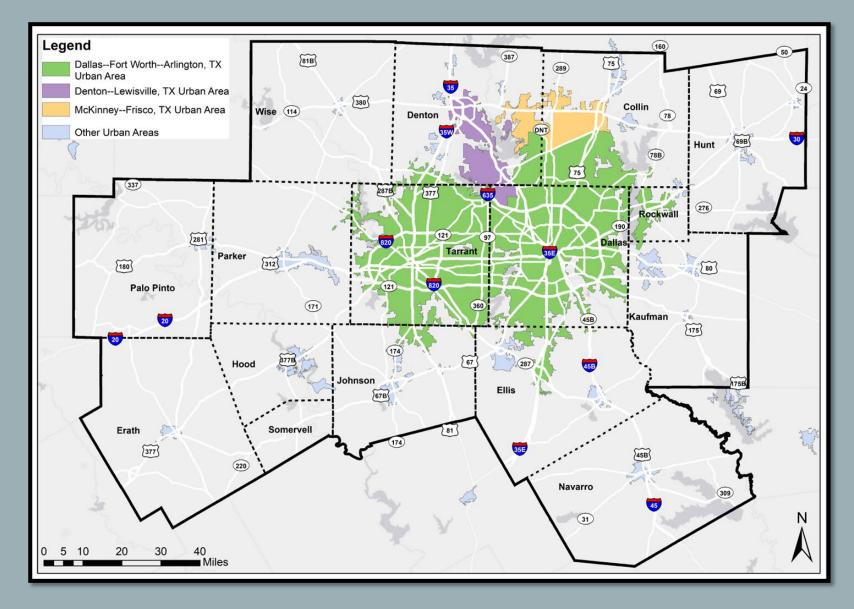
Serves long-distance regional corridors with high transit demand

Rail requires exclusive Right-of-Way, whereas exclusive bus lanes for High Intensity Bus are preferred





2020 CENSUS UZA'S AND URBAN CLUSTERS



FEDERAL FORMULA FUNDING PROGRAMS FOR URBAN AREAS

| Section | Program | Purpose | Project Types |
|---------|--|---|----------------------------------|
| 5307 | Urbanized Area Formula (includes Job Access/ Reverse Commute projects) | Serve general public including low-income workers | Capital Operating Planning |
| 5310 | Enhanced Mobility of Seniors and Individuals with Disabilities | Serve needs of the elderly and individuals with disabilities | Capital Operating |
| 5337 | State of Good Repair | Maintain rail services | Capital |
| 5339 | Bus and Bus Facilities | Purchase Vehicles and/or maintain bus services | Capital |

AWARDING FEDERAL FORMULA FUNDS IN THE REGION

Public transportation providers in the region were awarded ~\$193.4M in Federal Transit Administration (FTA) formula funds through the Fiscal Year 2023 apportionment award cycle

Two NCTCOG processes are used to award funds

- Set-aside for Strategic Partnerships
- Programs of Projects (POP) process

FISCAL YEAR 2023 PROGRAM OF PROJECTS

The Programs of Projects (POP) describes how public transportation providers in the region utilize FTA funds.

| FY 2023 FTA Funds by <u>Agency Type</u> | |
|---|----------|
| Transit Authorities | \$156.2M |
| All Others | ~\$28.4M |

| FY 2023 FTA Funds by <u>Project Type</u> | |
|--|--|
| Preventive Maintenance | |
| Vehicle Purchase | |
| Operations | |
| Other Capital Items | |

TRANSPORTATION DEVELOPMENT CREDITS

Transportation Development Credits (TDCs) are a non-cash financing tool (i.e., they do not increase funding for a project) that is used in lieu of the local cash match requirement for federal funds

TDCs are "earned" by the region when toll revenues are used to fund capital projects on public highways

Can only be applied to capital projects (e.g., vehicle or equipment purchase, preventive maintenance, etc.)

The Regional Transportation Council (RTC) awards TDCs

CONTACT INFORMATION

Allysha Mason Principal Transportation Planner

(682) 433-0450

AMason@nctcog.org

Ke'Ana Jones

Transportation Planner II

(817) 695-9189

Kejones@nctcog.org

Shannon Stevenson Senior Program Manager (817) 608-2304 <u>SStevenson@nctcog.org</u>