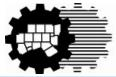
2017-2018 BLUE-GREEN-GREY APPLICATION FOR NEW IDEAS

Regional Transportation Council February 8, 2018

Emily Beckham, Grants & Contracts Supervisor



North Central Texas Council of Governments

Purpose of Initiative

Focus on 3 Elements:

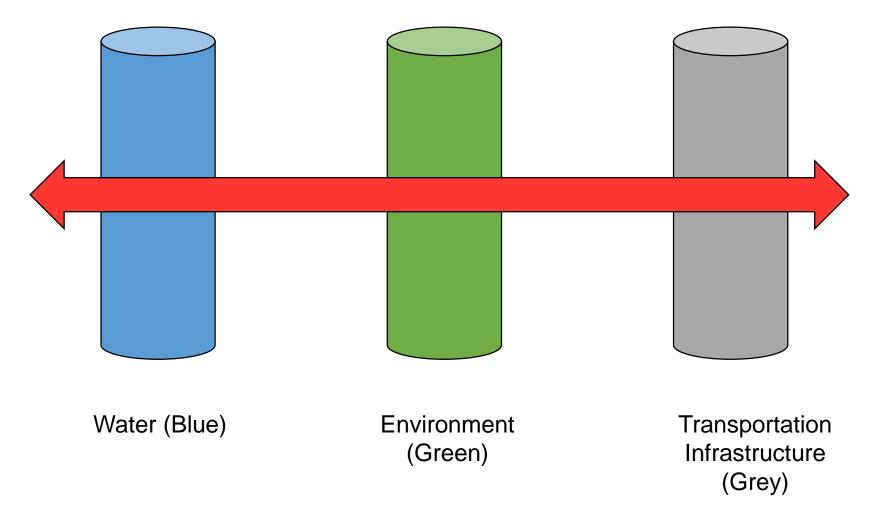
- Blue Water
- Green Environment
- Grey Transportation Infrastructure

Advance Projects or Programs with Innovative Outcomes

Seed Money to Develop Ideas for Full Funding/Implementation

Leverage Funding Available

Silo Busting



Project Eligibility

Eligible Applicants

Universities, Cities, Counties, Transit Authorities, Private Firms, Non-Profits, and Individuals

Project or Program Should be Located in 12-County Metropolitan Planning Area

Awarded Projects or Programs Must be Submitted to Implementing Agency or Fully Implemented within 12 months of Notice to Proceed

Evaluation and Scoring Criteria

Category	Scoring (points)	Description
Team Qualifications	10	Team includes the correct mix of experience and expertise.
Impact	30	Project has a long-term effect and ability to change future designs.
Innovation/Significance	30	Project shifts current designs/practices by utilizing new approaches, design, or methodologies. Project addresses three elements (water, environment, transportation infrastructure). Project address an important problem or challenge.
Applicability, Adaptation, Transferability, and Practicality	30	Project could be used in other communities or settings. Project is realistic. Program is consistent with eligible funding programs and Regional Transportation Council objectives.

Recommended Projects

Entity	Project Name	Recommended Funding	
City of Southlake	Burney Lane Biofiltration System	\$50,000	
City of Farmers Branch	Green Bus Stop Design Guidelines	\$30,000	
Dallas Area Rapid Transit	Community Gardens Hatcher Station Pilot	\$29,170	
	\$109,170		

Schedule

Milestone	Estimated Timeframe
Announced at Irving Summit	August 2017
Application Published	October 4, 2017
Pre-Application Meeting	October 17, 2017
Final Questions Due	October 20, 20174
NCTCOG Responds to Questions	October 23, 2017
Applications Due	November 3, 2017
Review/Scoring of Applications	November – December 2017
STTC Approval of Awards	January 25, 2018
RTC Approval of Awards	February 8, 2018
Executive Board (Agreement Approval)	February 22, 2018

Approval of Blue-Green-Grey Awards using Regional Transportation Council Local funds to:

City of Southlake in the amount of \$50,000


City of Farmers Branch in the amount of \$30,000

Dallas Area Rapid Transit in the amount of \$29,170

Ability to Administratively amend the TIP/STIP and UPWP as appropriate to include Blue-Green-Grey awards.

For More Information

Emily Beckham Grants & Contracts Supervisor (817) 608-2308 <u>ebeckham@nctcog.org</u>



North Central Texas Council of Governments

FOLLOW UP TO THE TEXAS TRANSPORTATION COMMISSION MEETING

Michael Morris, P.E. Director of Transportation

Regional Transportation Council February 8, 2018



IH 635 EAST PHASE 3: WORK UNDERWAY

Noise Walls

Major Utility Relocation

Right-of-Way Purchase

Skillman/Audelia Funds Already Approved by Commission

RTC PARTNERSHIP WITH TXDOT

November 2017: TxDOT Initiative to Advance IH 635 East EIS

December 2017: TxDOT Approves Non-tolled Elements

January 2018:

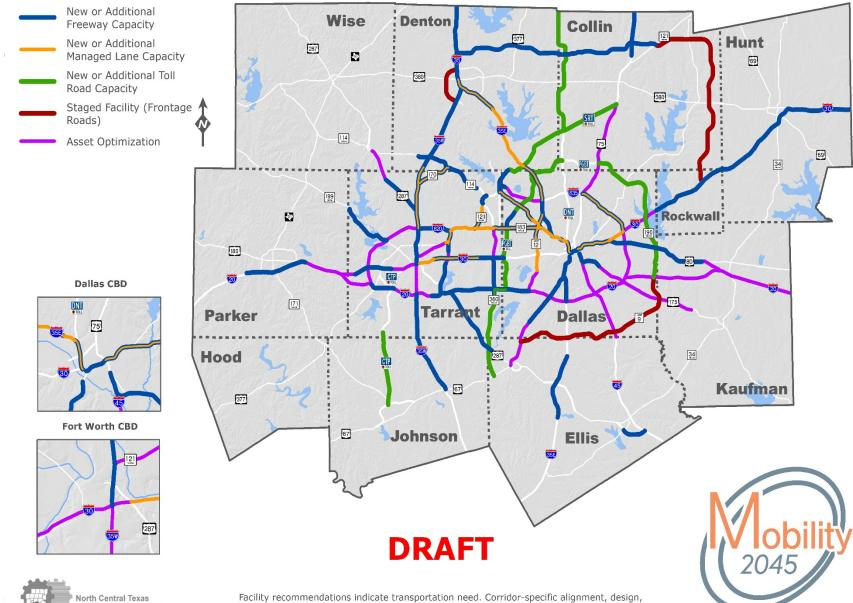
RTC Requests Design-build Procurement to Proceed in Parallel with Funding Gap Closure Chairman Requests this be Tightened Up Now for Better Transparency

Mobility 2045 Update and Workshop Follow-Up

Regional Transportation Council February 8, 2018



Major Roadway Recommendations



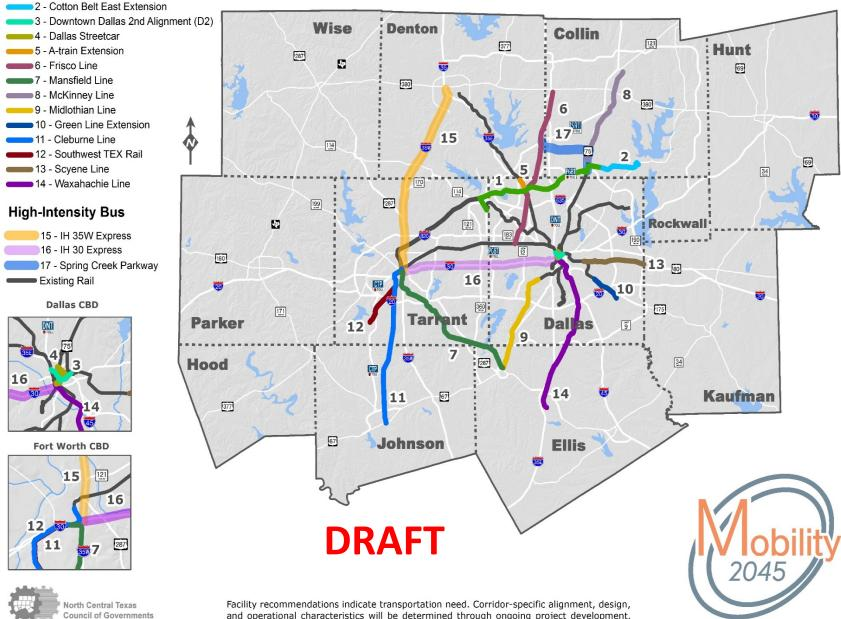
Council of Governments

February 7, 2018

Facility recommendations indicate transportation need. Corridor-specific alignment, design, and operational characteristics will be determined through ongoing project development.

2

Transit Corridor Recommendations



January 2018

Rail

1 - Cotton Be

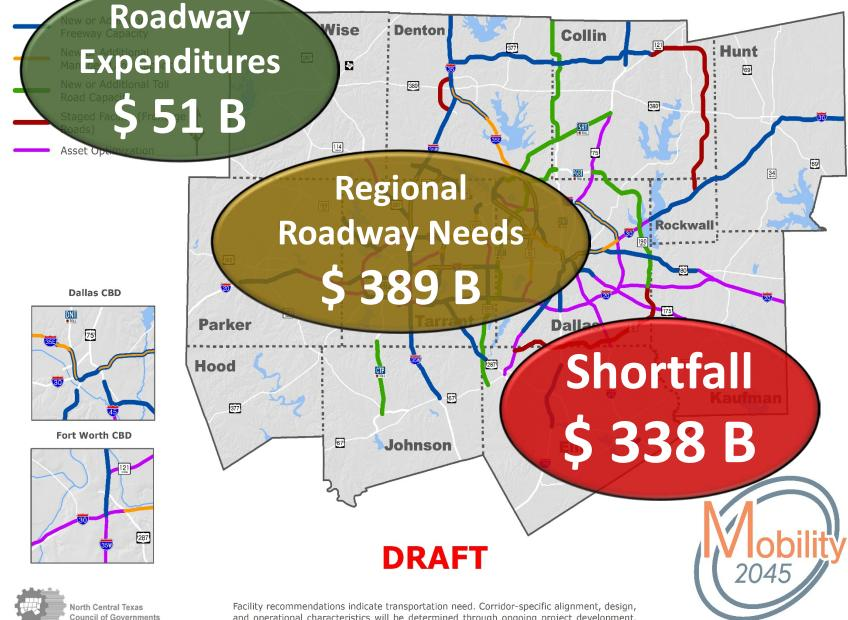
and operational characteristics will be determined through ongoing project development.

3

Prioritization and Expenditures

DRAFT		2040	2045
isting	Infrastructure Maintenance Maintain & Operate Existing Facilities Bridge Replacements	\$37.4	\$ 38.7
nize Ex System	Maintain & Operate Existing Facilities Bridge Replacements Management and Operations Improve Efficiency & Remove Trips from System Traffic Signals and Bicycle & Pedestrian Improvements Growth, Development, and Land Use Strategies More Efficient Land Use & Transportation Balance		\$ 9.6
Maxir			\$ 3.2
ure nt	Rail and Bus Induce Switch to Transit		\$ 33.4
trategio astruct vestme	HOV/Managed Lanes Increase Auto Occupancy	\$43.4	\$ 50.6
Infra Inv	Freeways/Tollways and Arterials Additional Roadway Capacity		
	ual dollars, in billions. Values may sum due to independent rounding.	\$118.9	\$ 135.5

Regional Funding



February 7, 2018

and operational characteristics will be determined through ongoing project development.

Proposed Policy Additions

Technology

- **Encourage Data Sharing**
- **Encourage Automated Vehicles**
- **Support Infrastructure Maintenance**
- **Encourage Ridesharing**
- **Asset Optimization**
 - Resiliency
 - **Develop Strategies to Address Vulnerabilities**
 - **Roadway Maintenance**
 - **Support Asset Management Policies**







Selected Proposed Policy Additions

General

Support Ability to Modify Mobility Plan for Emergency Operational Improvements

Technology Lanes

Managed Lanes

Access Ramps

Auxiliary Lanes



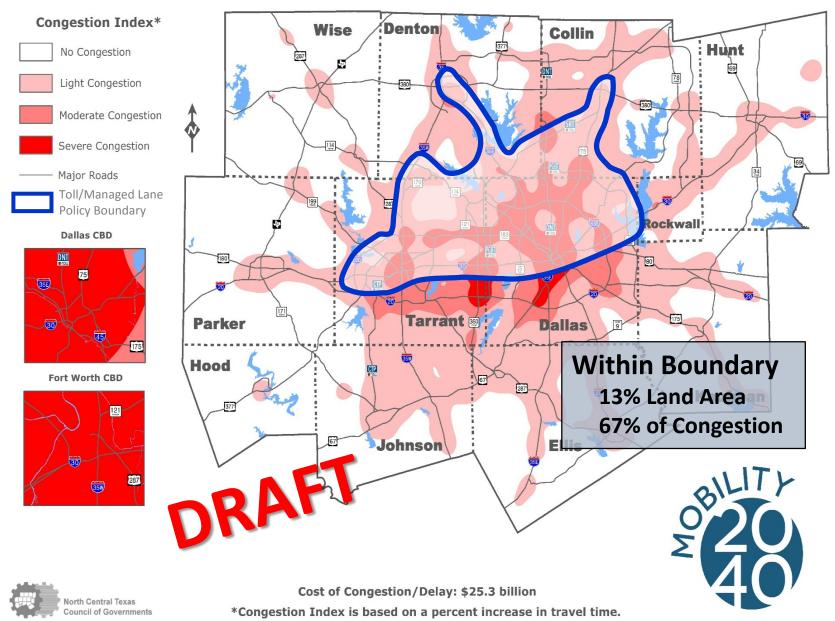
Managed Toll Lane System

Support Implementation within a Tolled

Managed Lane Policy Area



Toll Managed Lane System Policy Boundary



Toll Facility Effect

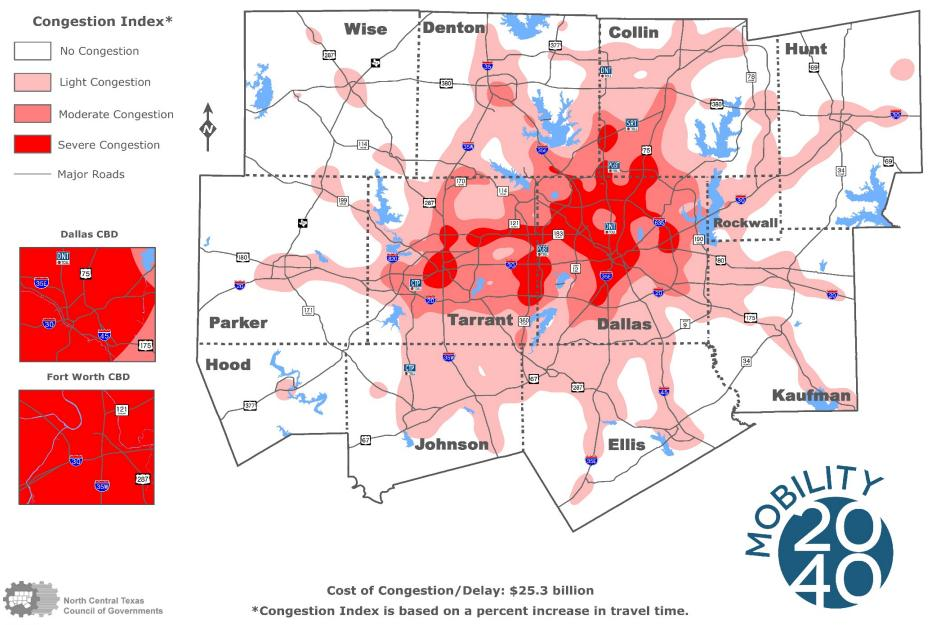
Computer Simulation Analysis Average Weekday in 2040

Performance Measure	Toll Facilit	Change		
Performance weasure	With	Without	Change	
Vehicle Hours of Travel	9,734,528	17,451,493	79%	
Average Speed (mph)	32.8	18.5	-44%	
Vehicle Hours Spent in Delay	3,587,038	10,979,607	206%	

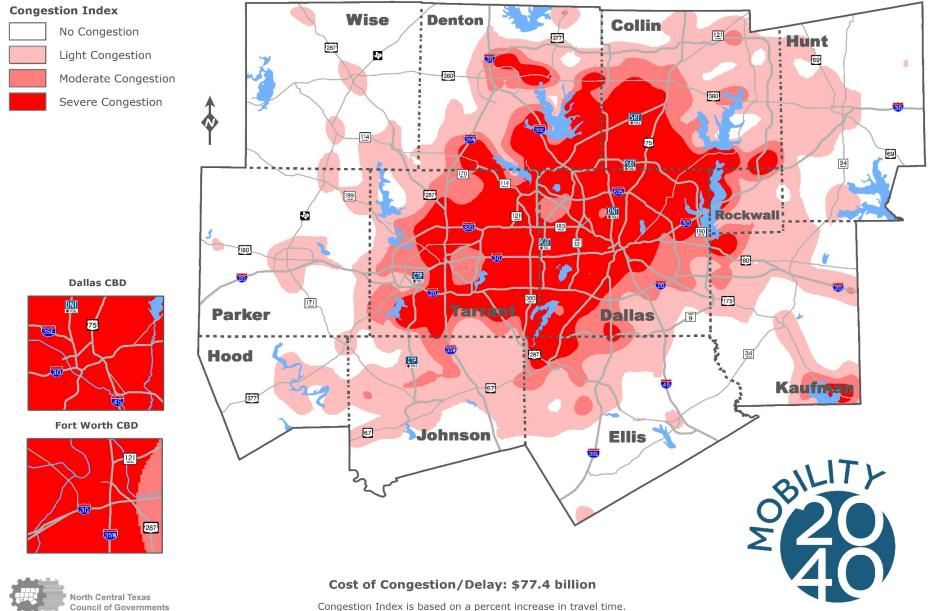




2040 Levels of Congestion/Delay



2040 Levels of Congestion/Delay No Tolled Facilities



ments Conge

Tolled Managed Lanes

Purpose: Manage Congestion Increase Mobility

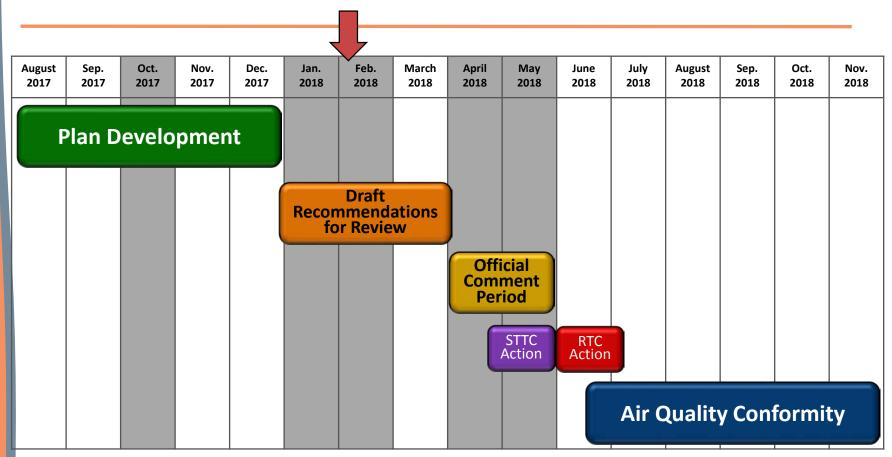
Guaranteed Speeds in Tolled Lanes Speeds 50% Faster for Non-Tolled Lanes Speeds 75% Faster for Tolled Lanes

Project Funding Supplement Allow Private Sector Participation Users Average About \$10 per Month Drivers Have Choice and Predictability





Mobility 2045 Schedule



Notes:

- Public meetings held during highlighted months.
- Regional Transportation Council action on Mobility 2045 Plan scheduled for June 14, 2018.





Mobility 2045 Next Steps

Revise Recommendations

RTC Update in March

Public Comment Period Begins in April

Review and Action

STTC – May 25

RTC – June 14







Questions?

Dan Lamers Senior Program Manager dlamers@nctcog.org (817) 695-9263

Sarah Chadderdon

Program Manager schadderdon@nctcog.org (817) 695-9180

Kevin Feldt

Program Manager kfeldt@nctcog.org (817) 704-2529

www.nctcog.org/mobility2045



