

DEVELOPMENT OF THE 2017-2020 TIP

Proposed
Implementation of the Project Milestone Policy

Regional Transportation Council June 11, 2015

PROPOSED PROJECT MILESTONE POLICY

- Projects funded 10 or more years ago in which construction has not started need to be reapproved.
- ♦ Affects projects funded between 1992 and 2005
- ♦ Intended outcomes of 10-year project policy include:
 - Increasing the amount of available funds for priority, "ready-to-go" projects
 - Providing a realistic assessment of project status for funding decision-making
 - Balancing project construction schedule capacity within the current financial constraints

SUMMARY OF 10-YEAR PROJECT LIST

- ♦ Projects with an undetermined status (Pages 1-6 of Reference Item 4.1):
 - Unknown or uncertain project implementation dates
 - Projects generally reflect several delays in start date
 - ♦≈\$118.15M in total funds, 41 projects
- ♦ Projects with a known status (Pages 7-8 of Reference Item 4.1):
 - Construction has not started, but implementation is imminent or project status is well documented
 - Projects may reflect several delays in start date
 - ♦≈\$108.36M in total funds, 14 projects

REAPPROVAL PROCESS

- Through TIP Development, agencies with projects on the 10-year project list will be notified about the listed projects.
- Agencies can justify keeping projects by:
 - Providing a realistic, achievable schedule
 - Schedule must receive NCTCOG & TxDOT concurrence
 - Providing documentation of policy board support
 - If projects are advancing imminently or have policy board approval within the last six months, new action is not needed (just submit latest approval documentation).
 - If policy support documentation is greater than six months old, new action is requested.
 - Documenting the availability of local matching funds

ACTION REQUESTED

Staff seeks the following actions:

- Approval of the proposed Project Milestone Policy
- Direct staff to report back on the 10-year project list
- Projects deletions resulting from this policy will occur through the 2017-2020 TIP/STIP action (in April 2016)

QUESTIONS/COMMENTS?

Christie Gotti

Senior Program Manager

Ph: 817/608-2338

cgotti@nctcog.org

Adam Beckom, AICP

Principal Transportation Planner

Ph: 817/608-2344

abeckom@nctcog.org

Michael Overton, Ph.D

Transportation Planner

Ph: 817/704-5663

moverton@nctcog.org

http://www.nctcog.org/trans/tip/

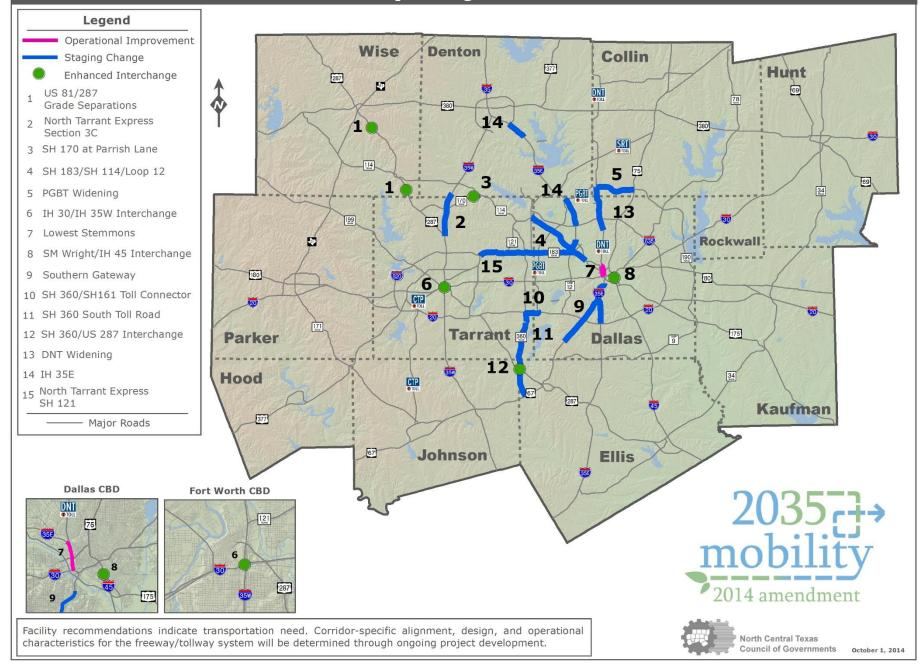
United States Department of Transportation Issues Positive Transportation Conformity Determination

Regional Transportation Council
Chris Klaus
June 11, 2015





Conformity Project Amendments



2

Contact

Chris Klaus
Senior Program Manager
Air Quality Planning and Operations
(817) 695-9286
cklaus@nctcog.org

Forecast 2040

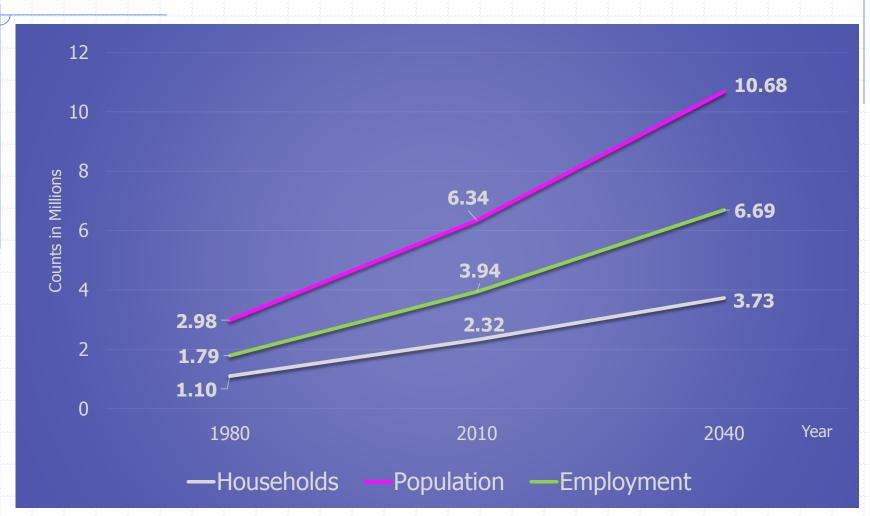
Presented to

Regional Transportation Council

June 11, 2015



Dallas-Fort Worth Metropolitan Area Growth Trends



Source: Decennial Census, NCTCOG

Population Forecast by County

| MPA Total | 6,339,514 | 10,676,844 | 4,337,320 |
|-----------|-----------------|-----------------|--------------------|
| Wise | 58,147 | 101,865 | 43,708 |
| Tarrant | 1,788,400 | 3,094,649 | 1,306,249 |
| Rockwall | 77,678 | 166,357 | 88,679 |
| Parker | 113,806 | 195,286 | 81,480 |
| Kaufman | 102,014 | 210,097 | 108,083 |
| Johnson | 148,290 | 252,521 | 104,231 |
| Hunt | 84,260 | 131,022 | 46,762 |
| Hood | 50,481 | 81,578 | 31,097 |
| Ellis | 148,000 | 283,898 | 135,898 |
| Denton | 652,270 | 1,241,681 | 589,411 |
| Dallas | 2,337,741 | 3,357,469 | 1,019,728 |
| Collin | 778,427 | 1,560,421 | 781,994 |
| County | 2010 Population | 2040 Population | 2010 - 2040 Change |

Source: U.S. Census Bureau, NCTCOG

Excludes population in groups quarters such as dorms, jails, and nursing homes.

Employment Forecast by County

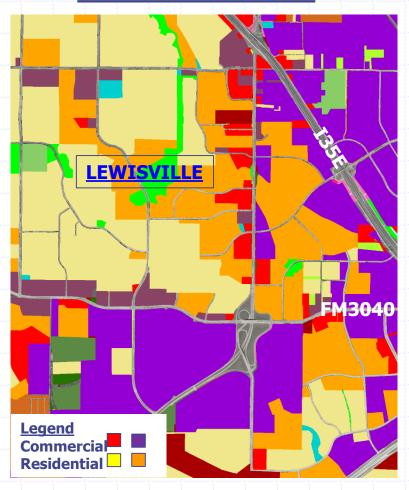
| MPA Total | 3,940,909 | 6,691,459 | 2,750,550 |
|-----------|-----------------|-----------------|--------------------|
| Wise | 31,454 | 47,227 | 15,773 |
| Tarrant | 1,026,370 | 1,739,330 | 712,960 |
| Rockwall | 34,140 | 53,369 | 19,229 |
| Parker | 52,608 | 80,406 | 27,798 |
| Kaufman | 40,789 | 64,037 | 23,248 |
| Johnson | 65,295 | 105,195 | 39,900 |
| Hunt | 42,689 | 70,102 | 27,413 |
| Hood | 18,947 | 29,450 | 10,503 |
| Ellis | 58,054 | 96,874 | 38,820 |
| Denton | 248,693 | 445,079 | 196,386 |
| Dallas | 1,872,745 | 3,197,471 | 1,324,726 |
| Collin | 449,125 | 762,919 | 313,794 |
| County | 2010 Employment | 2040 Employment | 2010 - 2040 Change |

Source: Bureau of Economic Analysis, NCTCOG

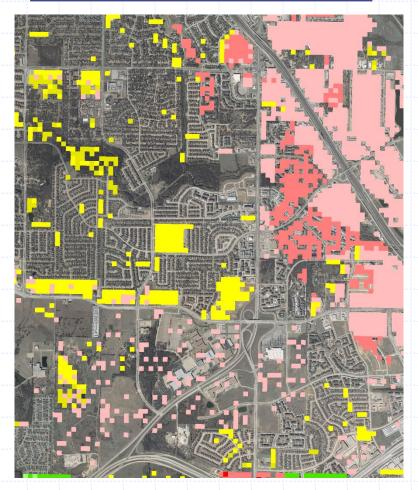
Activity Allocation to 5252 TSZ's

Assignment is Done at 50m x 50m tiles (9.7 Million Tiles)

2040 Land Use Plan



2040 Allocated HH and EMP



Top Cities in Population Growth

| / | <u> </u> | | |
|---------------|------------------------------|------------------------------|-----------------------|
| City | 2010 Household Population | 2040 Household Population | 2010 — 2040 Change |
| Fort Worth | 727,229 | 1,376,965 | 649,736 |
| Dallas | 1,179,091 | 1,640,309 | 461,218 |
| Frisco | 116,764 | 328,487 | 211,723 |
| Irving | 215,417 | 395,217 | 179,800 |
| Arlington | 362,306 | 513,177 | 150,871 |
| Grand Prairie | 175,139 | 266,065 | 90,926 |
| Mansfield | 56,005 | 145,160 | 89,155 |
| McKinney | 128,925 | 206,041 | 77,116 |
| Wylie | 41,272 | 105,593 | 64,321 |
| Prosper | 9,423 | 72,414 | 62,991 |

Source: U.S. Census Bureau, NCTCOG

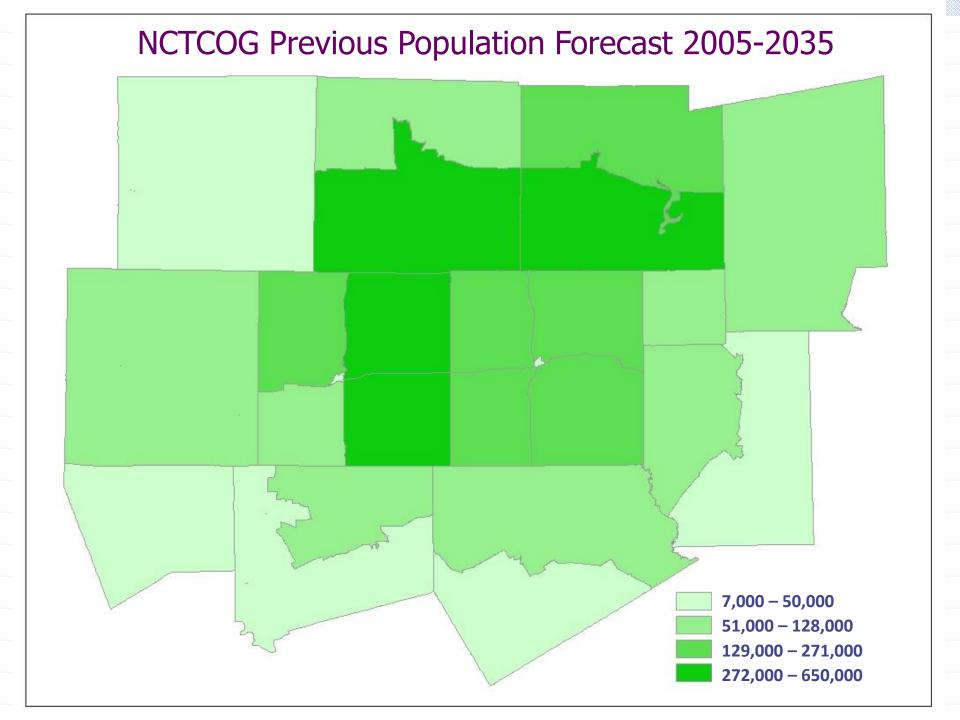
Figures are city approximations using TSZ forecasts and current city limits.

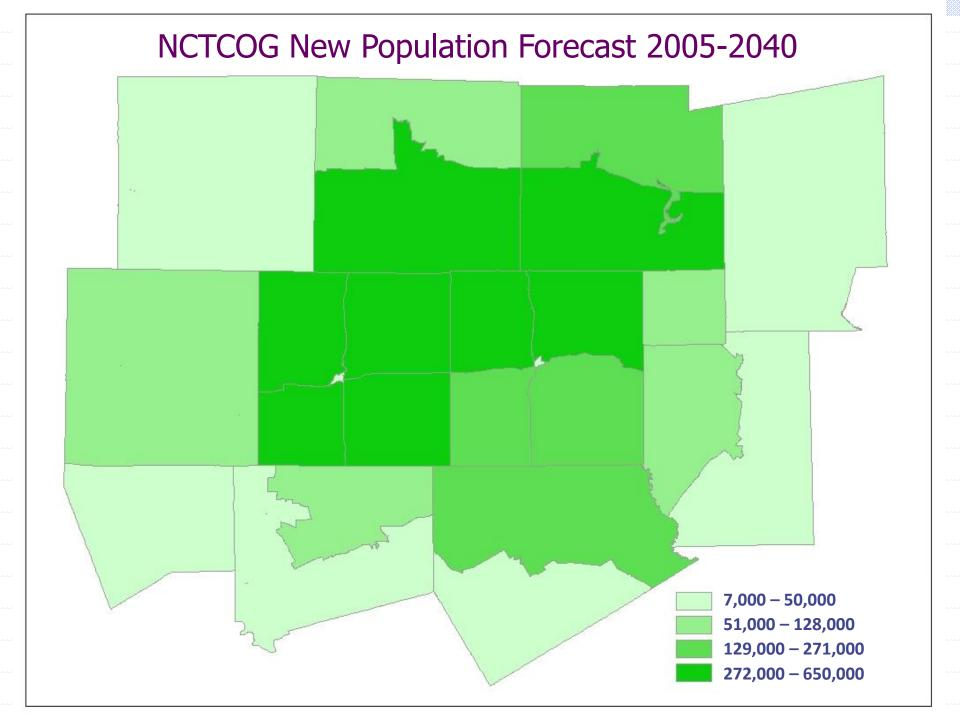
Top Cities in Employment Growth

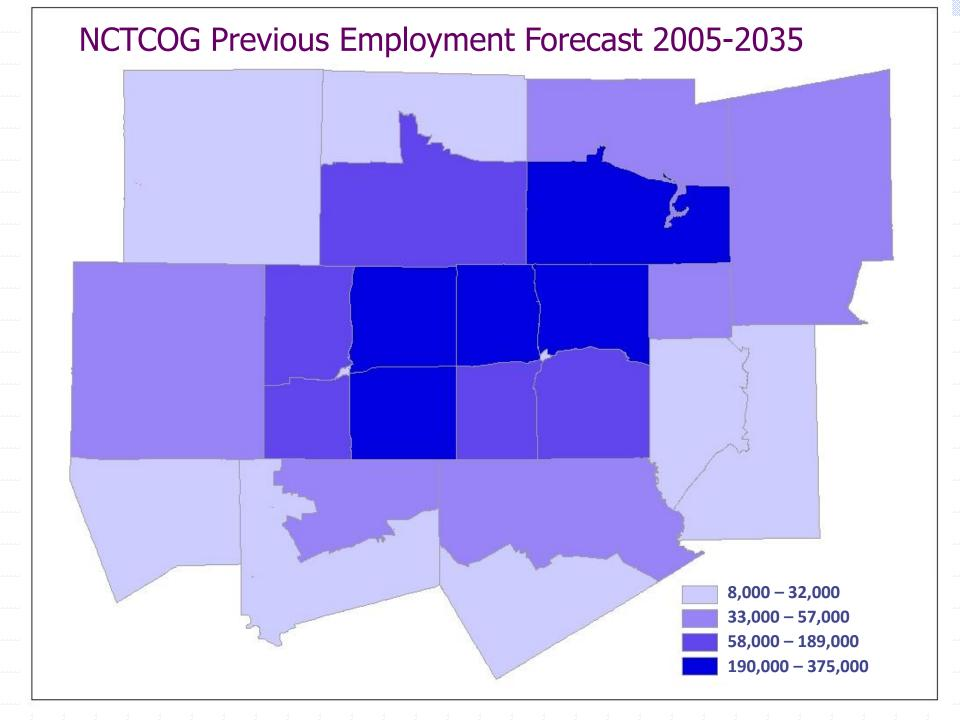
| City | 2010 Employment | 2040 Employment | 2010 — 2040 Change |
|------------|--------------------|--------------------|-----------------------|
| Dallas | 1,036,119 | 1,789,713 | 753,594 |
| Fort Worth | 448,844 | 848,623 | 399,779 |
| Irving | 252,379 | 421,711 | 169,332 |
| Arlington | 183,860 | 302,664 | 118,804 |
| Plano | 235,983 | 327,269 | 91,286 |
| Garland | 80,870 | 155,326 | 74,456 |
| Richardson | 130,309 | 195,655 | 65,346 |
| Mesquite | 60,515 | 116,320 | 55,805 |
| Grapevine | 52,953 | 107,612 | 54,659 |
| Carrollton | 88,243 | 139,318 | 51,075 |

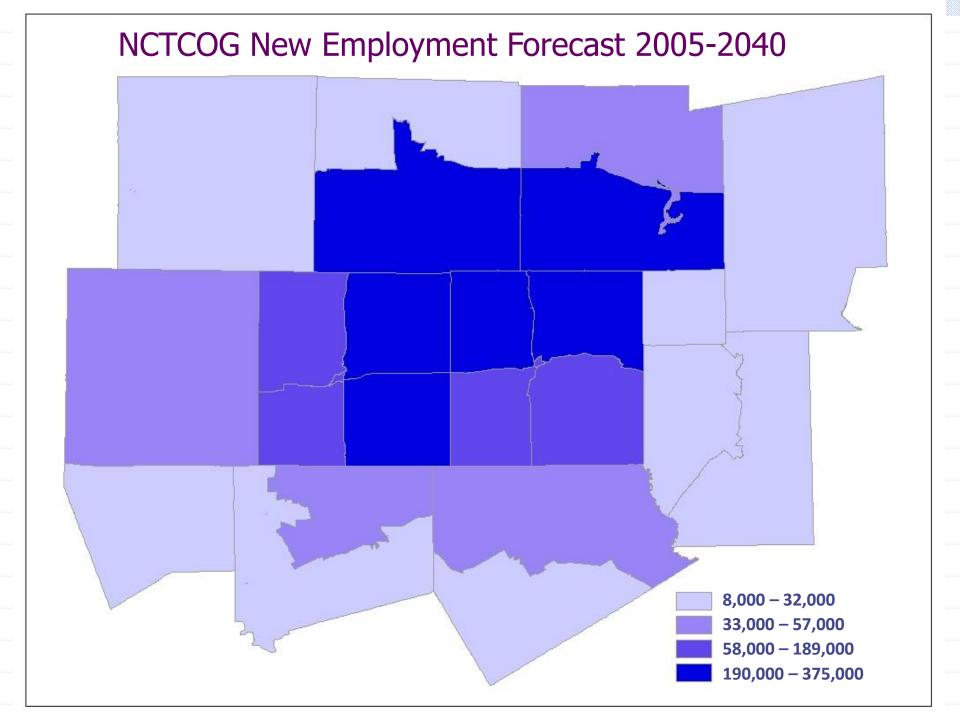
Source: NCTCOG

Figures are city approximations using TSZ forecasts and current city limits.









COMMENTS OR QUESTIONS?



The Metropolitan Transportation Plan for North Central Texas

Regional Transportation Council

Dan Lamers, P.E.

June 11, 2015

What is New for Mobility 2040?

Planning Horizon

2040

Demographics

Population by 2040: 10.7 million Employment by 2040: 6.7 million

Financial Assumptions

Legislative action and RTC direction

Planning Requirements

Legislative action or pending official guidance on MAP-21

Policy Considerations

Focus on balance and integrated system connectivity

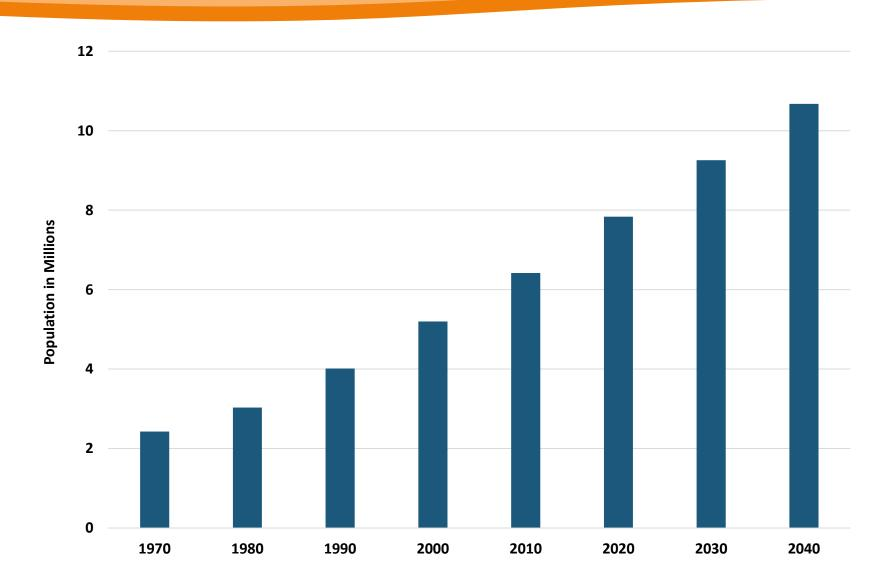
Recommendations

Dependent on demographics, financial assumptions, planning requirements, and policy considerations

2040 Demographics

- 2040 demographic forecast adopted by NCTCOG Executive Board May 28, 2015
- Metropolitan Planning Area (MPA) population estimated to reach 10.7 million by 2040
 - 4.3 million more people from 2010 to 2040
 - 85% of this growth will occur in Collin, Dallas, Denton, and Tarrant counties
- MPA employment estimated to reach 6.7 million by 2040
 - 2.8 million more jobs from 2010 to 2040
 - 93% of this growth will occur in Collin, Dallas, Denton, and Tarrant counties
- Shifts in demographics may have considerable impacts on the projects recommended in the MTP

Regional Population Growth Over Time



Preliminary Financial Assessment

- Legislative session ended June 1, 2015
- Lawmakers have provided opportunities for new funding for transportation

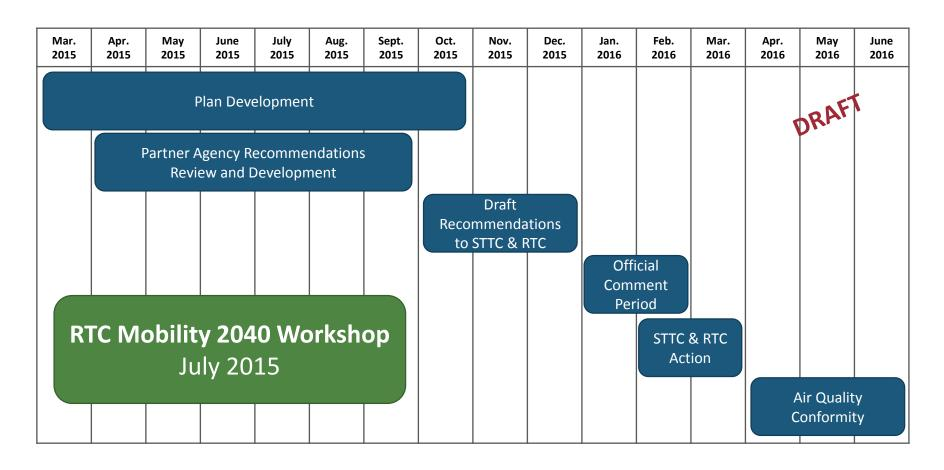
| Revenue Source | Priced | Estimated Statewide Revenue (in billions) | | | | | |
|----------------|---------------|---|--------|--------|--------|--------|--------|
| | Facility Use | 2015 | 2016 | 2017 | 2018 | 2019 | 2020 |
| Prop. 1 | No | | | | | | |
| End Diversions | Yes | | | | | | |
| Sales Tax* | No | | | | | | |
| Excise Tax* | No | | | | | | |
| | Total Revenue | \$1.74 | \$1.81 | \$1.79 | \$4.84 | \$4.84 | \$5.53 |

^{*} Pending voter approval

Preliminary Assessment of Recommendations

- More centralized growth in population and employment will impact project recommendations
- New revenue restrictions will impact project scopes resulting in a need to balance tolled vs. tax funded projects
- Re-evaluation of local government support for new or expanded passenger rail service will affect transit recommendations
- Focusing on integrated system connectivity will lead to more strategic improvements aimed at increasing system efficiency and effectiveness

Schedule



Public involvement activities, STTC, and RTC briefings/workshops will be held throughout the plan development process.

Contacts

To find out more about the Mobility 2040, visit us at: www.nctcog.org/mobility2040

email questions or comments to: mobilityplan@nctcog.org

Dan Lamers, P.E.
Senior Program Manager
dlamers@nctcog.org
817-695-9263

Chad McKeown, AICP
Program Manager
cmckeown@nctcog.org
817-695-9134

FEDERAL AND STATE LEGISLATIVE UPDATE

Regional Transportation Council June 11, 2015



Amanda Wilson, AICP North Central Texas Council of Governments

Federal Legislative Update

Congress Recently Passed a Two-Month MAP-21 Extension Through July 31

Additional Funding for Highway Trust Fund Needed by Late July/Early August

An Extension through the End of December Requires an Additional \$8B, a Six-Year Reauthorization Requires up to \$90B

Regional Transportation Council State Legislative Program

Legislation to Actively Pursue

- ✓ Revenue for Non-tolled Roadways
- ✓ Retain Limited Authority for TxDOT to Enter into Public-Private Partnerships on Specific Projects
- ✓ Support Full Funding for the AirCheckTexas Program
- √ High-Speed Rail

84th Texas Legislature State Budget

House Bill 1 – Two-year, \$209.4B State Budget

Article VII – \$23.1B in Transportation Funding, Includes Additional \$3.7B Over Two Years

- Ends Diversions \$1.3B
- Prop 1 \$2.4B, Funding Allocation Changed, Higher Percentage for Mobility and Capacity in Urban Areas

84th Texas Legislature Legislation to Actively Pursue

Transportation Revenue SJR 5 (Nichols)

- Must be Approved by Voters in November 2015
- \$2.5B of Sales Tax to State Highway Fund Per Year,
 Exceeding \$28B, Beginning September 2017
- 35% of Motor Vehicle Sales Tax Per Year, Exceeding
 \$5B, Beginning September 2019
- Revenue for Non-tolled Roadways

84th Texas Legislature Legislation to Actively Pursue

LIRAP/AirCheckTexas Program

HB 1 – Article VI

- Allocates \$87M for the FY16-17 Biennium
- An Increase of \$81M over FY14-15 Funding Levels,
 Appropriates the Collected Revenue

84th Texas Legislature Legislation to Support

HB 1 – TERP Funds in Article VI

TERP Funding Totals \$236M for FY16-17 Biennium,
 Increase of \$81M over FY14-15 Levels

HB 735 (Israel)

 Collects the Number of Alternative Fuel Vehicles Registered in Texas

HB 1633 (Romero)

 Requires Notification of a Permit to Drill an Oil or Gas Well In or Near a TxDOT Easement

84th Texas Legislature Legislation to Monitor

HB 20 (Simmons)

- Commission/TxDOT to Develop and Implement a Performance-Based Planning Process
- Develop Performance Metrics and Measures,
 Project Prioritization with Scoring System
- MPOs to Develop 10-Year Plan, Project Recommendation Criteria
- Lt. Governor and Speaker to Appoint a Legislative Committee for Oversight
- Amends Design-Build Terms

84th Texas Legislature Legislation to Monitor

HB 122 (Pickett)

 Prohibits Issuing Debt from Texas Mobility Fund, Prohibits Use for Toll Roads

HB 565 (Burkett)

SB 1237 (Taylor)

MPO Policy Board
 Meetings to be
 Broadcast Live Online,
 Archived

HB 2612 (Pickett)

TxDOT to Create a
 Report on the
 Elimination of Toll
 Roads, Amount of Debt

Contact Information

Amanda Wilson, AICP
Public Involvement Manager

awilson@nctcog.org (817) 695-9284

Rebekah Hernandez Communications Coordinator

rhernandez@nctcog.org (817) 704-2545

www.nctcog.org/trans/legislative

FY2016 and FY2017 Unified Planning Work Program for Regional Transportation Planning

Regional Transportation Council June 11, 2015

Unified Planning Work Program

Required by Moving Ahead for Progress in the 21st Century (MAP-21)

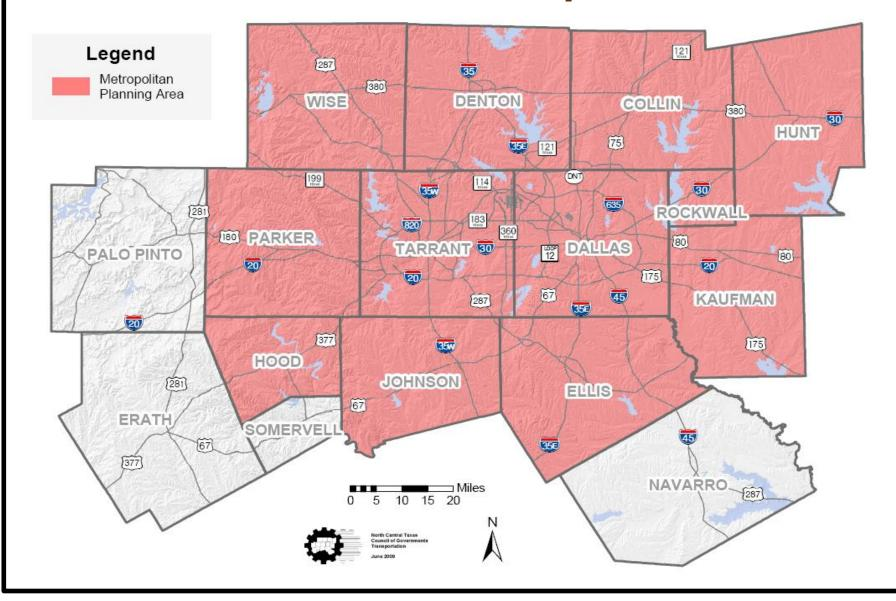
Summarizes Annual MPO Funding

Addresses Regional and Local Issues

Inventories Planning and Programming Activities

Allocates Available Funds to Specific Tasks

Dallas-Fort Worth Metropolitan Area



Unified Planning Work ProgramTasks

- Task 1 Administration and Management
 - 1.01 Community Outreach
 - 1.02 Program Administration
 - 1.03 Advanced Fiscal Management and Information Systems
 - 1.04 Computer System Administration and Application Coordination
 - 1.05 Quality Control and Field Operations
- Task 2 Transportation Data Development and Maintenance
 - 2.01 Travel Forecasting Support
 - 2.02 Transportation Data Management
 - 2.03 Demographic Data and Forecasts

- Task 3 Short-Range Planning and Programming, and Air Quality and Transit Operations
 - 3.01 Transportation Project Programming
 - 3.02 Regional Air Quality Planning
 - 3.03 Air Quality Management and Operations
 - 3.04 Transportation and Air Quality Communications
 - 3.05 Public Transportation Planning and Management Studies
 - 3.06 Transit Operations

- **Task 4 Metropolitan Transportation Plan**
 - 4.01 Metropolitan Transportation Planning
 - 4.02 Financial Forecasting and Strategies
 - 4.03 Coordination of Transportation and Environmental Planning Processes
 - 4.04 Ensuring Nondiscrimination and Environmental Justice in MPO Planning/Program Activities

Task 5 – Special Studies and System Operation

| 5.01 | Regional Transportation Studies | |
|------|---|-----|
| 5.02 | Subarea Studies and Local Government Assistan | ıce |
| 5.03 | Land-use/Transportation Initiatives | |
| 5.04 | Capital and Operational Asset Management Syste | ∍m |
| 5.05 | Congestion Management Planning and Operation | าร |
| 5.06 | Regional Freight Planning | |
| 5.07 | Transportation System Security and Emergency Preparedness | |

Task 5 – Special Studies and System Operation

| 5.08 | Roadway and Railroad Safety |
|------|--|
| 5.09 | Regional Aviation Planning and Education |
| 5.10 | Regional Military and Community Coordination |
| 5.11 | Regional Job Opportunity Pilot Program |

Unified Planning Work Program FY2016 and FY2017 Major Planning Initiatives

- University Partnership Program
- Survey Data Analysis/Travel Model Enhancement
- Mobility 2040
- 2017-2020 Transportation Improvement Program
- 2015 Regional Joint Land-use Study
- The T System Plan
- High Speed Rail
- SH 183/SH 199
- Asset Management (IH 20/IH 30-Parker/Tarrant counties, IH 30-Dallas/Rockwall counties, US 75-Collin/Dallas counties)
- Managed Lane Technology Assessment

Unified Planning Work Program FY2016 and FY2017 Funding Summary

| FY2016 and FY2017 US FTA (Sec. 5303) | \$ 5,383,956 |
|---|--------------|
| FY2016 and FY2017 US FHWA (Estimated PL) | \$13,060,678 |
| FY2015 US FHWA (Estimated PL-Carryover) | \$ 6,214,898 |
| Total Transportation Planning Funds | \$24,659,532 |
| Anticipated Expenditures | \$20,235,000 |
| PL Balance to Carry Over to FY2018 | \$ 4,424,532 |

Unified Planning Work Program Development Schedule

| DATE | UPWP DEVELOPMENT |
|-------------------|--|
| February 2-3 | Public Notification of UPWP Development Initialization |
| February 23 | Issuance of Request for NCTCOG Assistance |
| February 27 | STTC Notification of UPWP Development |
| March 12 | RTC Reminder of UPWP Development |
| March 20 | Project Submittals for NCTCOG Assistance Due |
| May 22 | Document Summary Presented to STTC for Information |
| June 5 | Draft Document Due to TxDOT for Review Draft Document Provided to STTC for Review |
| June 8 | Public Meeting on Draft Document |
| June 11 | Document Summary Presented to RTC for Information |
| June 26 | STTC Action on Recommended UPWP |
| July 9 | RTC Action on Recommended UPWP |
| July 23 | Executive Board Action on Recommended UPWP |
| August 3 | Final Document Due to TxDOT |

Unified Planning Work Program Contact Information

Dan Kessler
Assistant Director of Transportation
817-695-9248

dkessler@nctcog.org

Vickie Alexander Administrative Program Supervisor 817-695-9242

valexander@nctcog.org

http://www.nctcog.org/trans/admin/upwp

